



# Pop Star

Symbol:	POPSE-50/90
Designer:	Instal-Projekt Team
Control type:	Programmer
Width:	500 mm
Height:	980 mm
Output:	300

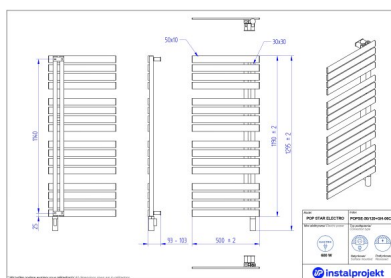
POP STAR ELECTRO – electric towel rail, characterized by fashionable design and universal, asymmetric construction. The product is equipped in anti-freezing system and TIMER 2h, 4h, 6h, 8h, while the steering of it is touch-operated and intuitive. POP STAR ELECTRO is a result of implementing an innovative production technology.

## Accessories




HS3 hanger

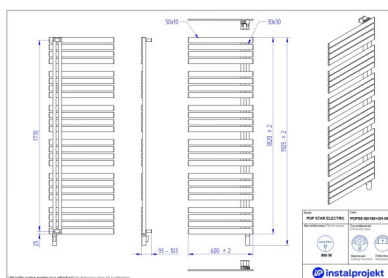
## Possible options



popse-50\_120.jpg



popse-50\_150.jpg



popse-60\_180.jpg